

22-23 Climate Survey for Parents/Guardians

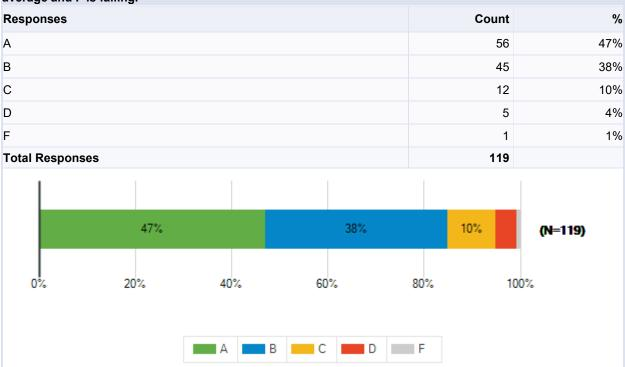
Survey Results

Reading Junior High

Lamar Consolidated ISD February 1 - 22, 2023



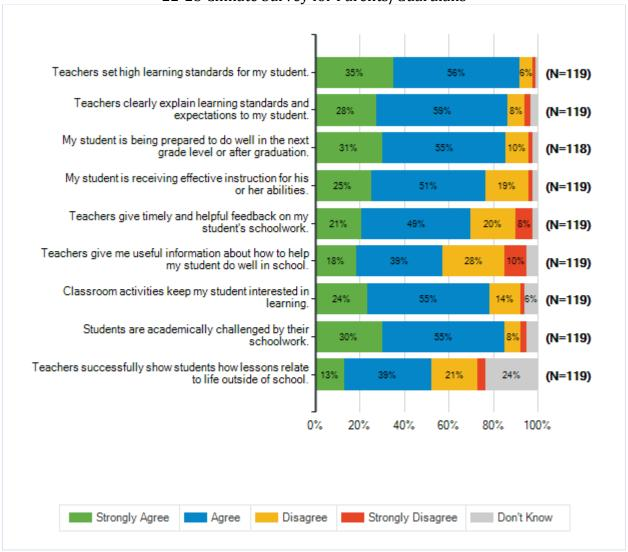
Students receive grades of A, B, C, D or F to report the quality of their work. What grade would you give the overall quality of the education at your student's school? On this scale, A represents outstanding, C is average and F is failing.



How strongly do you agree or disagree with each of the following statements?

Below are statements about the quality of education your student receives at this school. As you respond, please think about your experiences this school year.

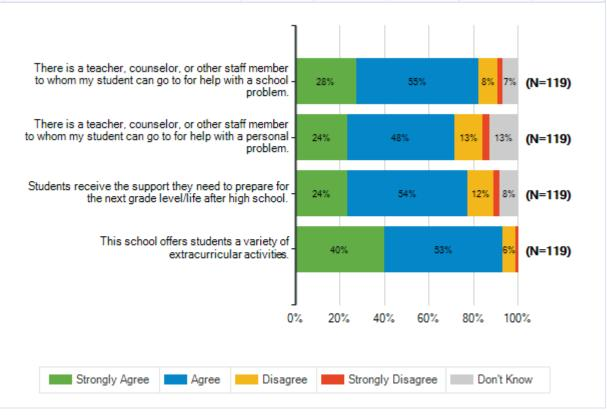
		Strongly Agree	Agree	Disagree	Strongly Disagree	Don't Know	Total Responses
	Teachers set high learning	42	67	7	2	1	
(a)	standards for my student.	Agree Agree Disagree Disagree rming lent. 42 67 7 2 1 35% 56% 6% 2% 1% ain dudent. 33 70 9 3 4 deductor. 28% 59% 8% 3% 3% repared grade on. 36 65 12 2 3 grade on. 31% 55% 10% 2% 3% ag 30 61 23 2 3 ag 25% 51% 19% 2% 3% and 25 58 24 9 3 and 21% 49% 20% 8% 3% and 22 46 33 12 6 at the properties of th	1%	119			
	Teachers clearly explain	33	70	9	3	4	
(b)	learning standards and expectations to my student.	28%	59%	8%	3%	3%	119
	My student is being prepared	36	65	12	2	3	
(c)	to do well in the next grade level or after graduation.	31%	55%	10%	2%	3%	118
	My student is receiving	30	61	23	2	3	
(d)	effective instruction for his or her abilities.	25%	51%	19%	2%	3%	119
	Teachers give timely and	25	58	24	9	3	
(e)	helpful feedback on my student's schoolwork.	21%	49%	20%	8%	3%	119
	Teachers give me useful	22	46	33	12	6	
(f)	information about how to help my student do well in school.	18%	39%	28%	10%	5%	119
	Classroom activities keep my	28	65	17	2	7	
(g)	student interested in learning.	24%	55%	14%	2%	6%	119
	Students are academically	36	65	9	3	6	
(h)	challenged by their schoolwork.	30%	55%	8%	3%	5%	119
<i>(</i> :)	Teachers successfully show	16	46	25	4	28	110
(1)	students how lessons relate to life outside of school.	13%	39%	21%	3%	24%	119



How strongly do you agree or disagree with each of the following statements?

Below are statements about the support students receive at school. As you respond, please think about your experiences this school year.

		Strongly Agree	Agree	Disagree	Strongly Disagree	Don't Know	Total Responses
	There is a teacher, counselor, or other staff member to	33	65	10	3	8	
(a)	whom my student can go to for help with a school problem.	28%	55% 8% 3% 57 15 4	3%	7%	119	
	There is a teacher, counselor, or other staff member to	28	57	15	4	15	
(b)	whom my student can go to for help with a personal problem.	24%	48%	13%	3%	13%	119
	Students receive the support they need to prepare for the	28	64	14	3	10	
(c)	next grade level/life after high school.	24%	54%	12%	3%	8%	119
	This school offers students a	48	63	7	1	0	
(d)	variety of extracurricular activities.	40%	53%	6%	1%	0%	119

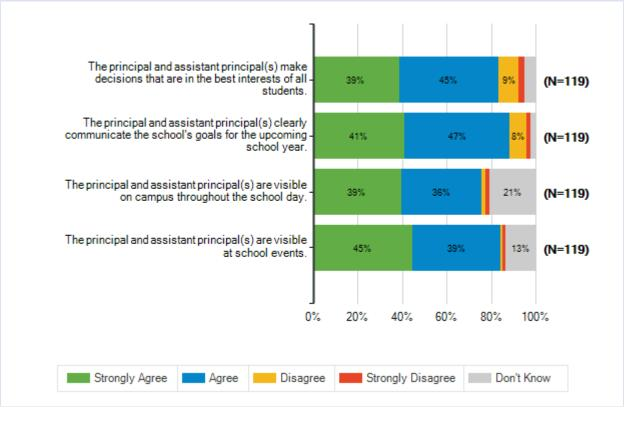


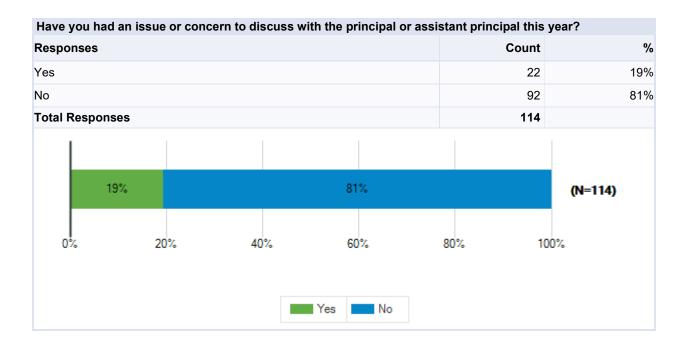
How strongly do you agree or disagree with each of the following statements? Below are statements about the support students receive at school. As you respond, please think about your experiences this school year. **Strongly** Strongly Total Agree Disagree **Don't Know** Disagree Responses **Agree** 25 62 25 2 5 My student receives support (a) that addresses his or her 119 21% 52% 21% 2% 4% individual needs. 5 28 63 13 10 (b) My student's teacher(s) is/are available when needed. 119 24% 11% 4% 8% 53% 2 My student is able to 36 67 13 1 (c) complete all of his/her assignments in a timely 119 30% 2% 1% 56% 11% manner. My student receives support that addresses his or her 21% (N=119) individual needs. My student's teacher(s) is/are available when needed. 24% 53% (N=119) My student is able to complete all of his/her 30% 56% (N=119)assignments in a timely manner. 0% 20% 40% 60% 80% 100% Strongly Disagree Strongly Agree Agree Disagree Don't Know

How strongly do you agree or disagree with each of the following statements?

Below are statements related to the principal and assistant principals. As you respond, please think about your experiences this school year.

		Strongly Agree	Agree	Disagree	Strongly Disagree	Don't Know	Total Responses
	The principal and assistant principal(s) make decisions	46	53	11	3	6	
(a)	that are in the best interests of all students.	39% 45% 9% 3% 49 56 9 2	3%	5%	119		
4. \	The principal and assistant principal(s) clearly	49	56	9	2	3	110
(b)	communicate the school's goals for the upcoming school year.	41%	47%	8%	2%	3%	119
	The principal and assistant principal(s) are visible on	47	43	2	2	25	
(c)	campus throughout the school day.	39%	36%	2%	2%	21%	119
	The principal and assistant	53	47	1	2	16	
(d)	principal(s) are visible at school events.	45%	39%	1%	2%	13%	119



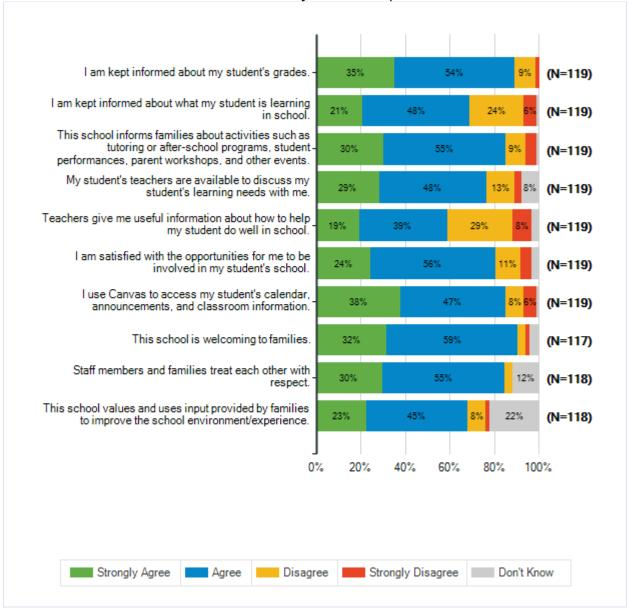


	_		discuss wit	h a school ad			
		Strongly Agree	Agree	Disagree	Strongly Disagree	Don't Know	Total Responses
	he or she was available to	11	5	4	2	0	
a)	talk to you.	50%	23%	18%	9%	0%	22
	he or she was courteous	12	7	2	1	0	
b)	and listened to your concerns.	55%	32%	9%	5%	0%	22
	he or she responded to	11	8	1	1	1	
c)	your concerns in a professional manner.	50%	36%	5%	5%	5%	22
	ha ay aha yasahirad iraiya	10	5	4	2	1	
d)	he or she resolved your concerns.	45%	23%	18%	9%	5%	22
	he or she wa	as available to	o talk to you.	50%	23%	18% 9% (N=22\
	he or she was court			50%	23%	18% 9% (N=22)
	he or she was court			50% 55%		· ·	N=22) N=22)
		deous and list	ened to your _ concerns.			9% (-
	he or she was court he or she respon	deous and list	ened to your concerns. oncerns in a onal manner.	55%	32	9% (N=22)
	he or she was court he or she respon	ded to your corprofession	ened to your concerns. oncerns in a onal manner.	55% 50%	369	9% ((N=22) (N=22)
	he or she was court he or she respon	ded to your corprofession	ened to your concerns. oncerns in a onal manner.	55% 50% 45%	369	9% (N=22) N=22) N=22)
	he or she was court he or she respon	ded to your corprofession	ened to your concerns.	55% 50% 45%	369 23%	9% (N=22) N=22) N=22)

How strongly do you agree or disagree with each of the following statements?

Below are statements about the relationship between you and your student's school. As you respond, please think about your experiences this school year.

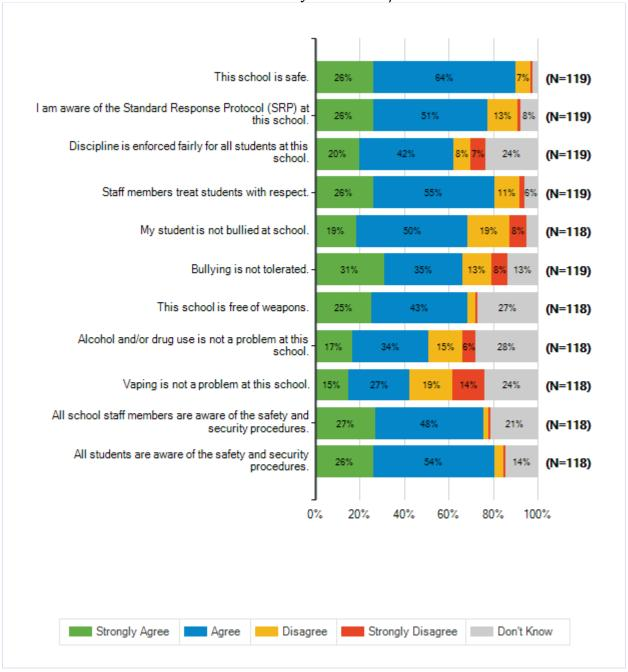
		Strongly Agree	Agree	Disagree	Strongly Disagree	Don't Know	Total Responses
	I am kept informed about my	42	64	11	2	0	
(a)	student's grades.	35%	Disagree	0%	119		
4.	I am kept informed about	25	57	29	7	1	- 110
(b)	what my student is learning in school.	21%	48%	24%	6%	1%	119
	This school informs families about activities such as tutoring or after-school	36	65	11	6	1	
(c)	programs, student performances, parent workshops, and other events.	30%	55%	9%	5%	1%	119
	My student's teachers are available to discuss my	34	57	15	4	9	
(d)	student's learning needs with me.	29%	48%	13%	3%	8%	119
	Teachers give me useful	23	47	35	10	4	
(e)	information about how to help my student do well in school.	19%	39%	29%	8%	3%	119
	I am satisfied with the	29	67	13	6	4	
(f)	opportunities for me to be involved in my student's school.	24%	56%	11%	5%	3%	119
	I use Canvas to access my student's calendar,	45	56	10	7	1	
(g)	announcements, and classroom information.	38%	47%	8%	6%	1%	119
	This school is welcoming to	37	69	4	2	5	
(h)	families.	32%	59%	3%	2%	4%	117
	01.55	35	65	4	0	14	
(i)	Staff members and families treat each other with respect.	30%	55%	3%	0%	12%	118
	This school values and uses input provided by families to	27	53	10	2	26	
(j)	improve the school environment/experience.	23%	45%	8%	2%	22%	118



How strongly do you agree or disagree with each of the following statements?

Below are statements related to safety and behavior. As you respond, please think about your experiences this school year.

this	s school year.						
		Strongly Agree	Agree	Disagree	Strongly Disagree	Don't Know	Total Responses
		31	76	8	1	3	
(a)	This school is safe.	26%	64%	7%	1%	3%	119
	I am aware of the Standard	31	61	16	2	9	
(b)	Response Protocol (SRP) at this school.	26%	51%	13%	2%	8%	119
	Discipline is enforced fairly for	24	50	9	8	28	
(c)	Discipline is enforced fairly for all students at this school.	20%	42%	8%	7%	24%	119
	Staff members treat students	31	65	13	3	7	
(d)	with respect.	26%	55%	11%	3%	6%	119
	My student is not bullied at	22	59	22	9	6	
(e)	My student is not bullied at school.	19%	50%	19%	8%	5%	118
		37	42	15	9	16	
(f)	Bullying is not tolerated.	31%	35%	13%	8%	13%	119
	This school is free of	30	51	4	1	32	
(g)	weapons.	25%	43%	3%	1%	27%	118
	Alcohol and/or drug use is not	20	40	18	7	33	
(h)	a problem at this school.	17%	34%	15%	6%	28%	118
	Vaping is not a problem at	18	32	23	17	28	
(i)	this school.	15%	27%	19%	14%	24%	118
	All school staff members are	32	57	3	1	25	
(j)	aware of the safety and security procedures.	27%	48%	3%	1%	21%	118
	All students are aware of the	31	64	5	1	17	
(k)	safety and security procedures.	26%	54%	4%	1%	14%	118

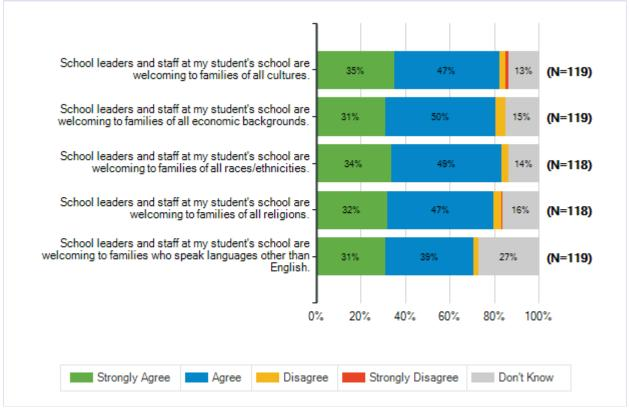


How strongly do you agree or disagree with each of the following statements? Below are statements related to how the school is managed. As you respond, please think about your experiences this school year. **Strongly** Strongly Total Agree Disagree **Don't Know** Responses Disagree **Agree** 45 68 2 4 0 (a) My student's school is clean. 119 38% 57% 2% 0% 3% 2 39 68 6 4 (b) My student has the resources needed for classes. 119 33% 57% 5% 2% 3% My student's school is well-48 64 2 0 5 maintained, with working air (c) conditioning and heat, 119 2% 0% 4% 40% 54% adequate lighting, and wellkept grounds. My student's school is clean. -38% (N=119) My student has the resources needed for classes. 33% (N=119) My student's school is well-maintained, with working air conditioning and heat, adequate lighting, and-40% 54% (N=119)well-kept grounds. 0% 20% 40% 60% 80% 100% Strongly Disagree Strongly Agree Agree Disagree Don't Know

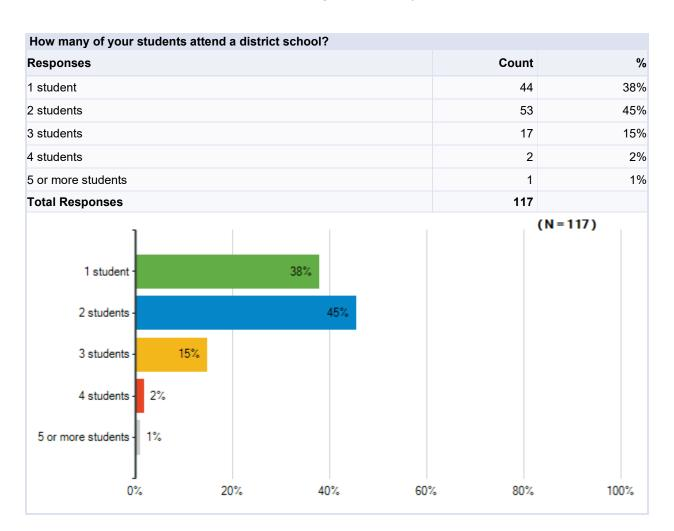
Culture and ClimateThinking about Reading Junior High , how strongly do you agree or disagree with each of the following statements?

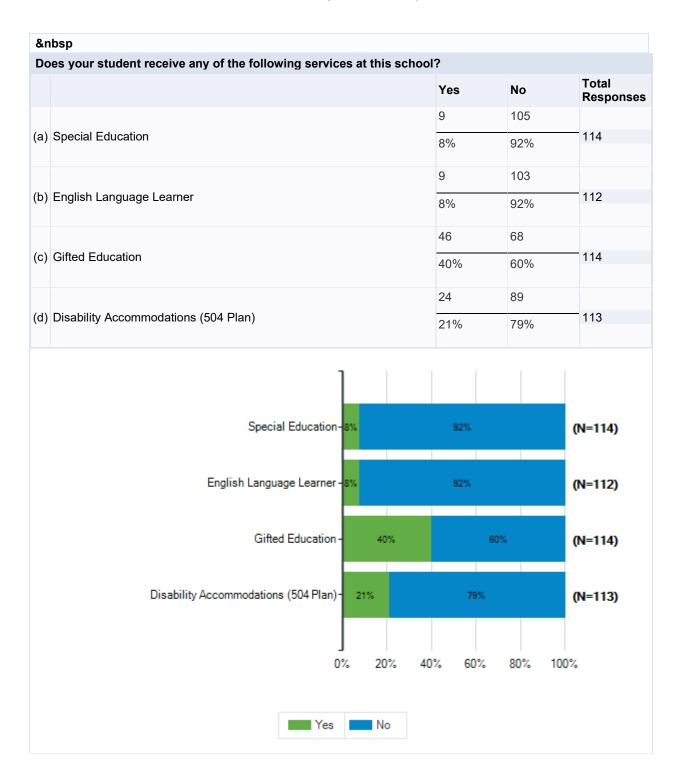
Culture and ClimateThinking about Reading Junior High , how strongly do you agree or disagree with each of the following statements?

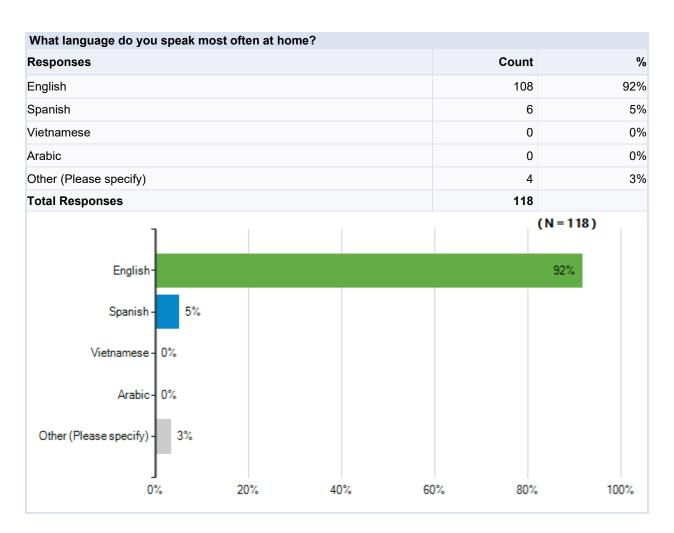
		Strongly Agree	Agree	Disagree	Strongly Disagree	Don't Know	Total Responses
	School leaders and staff at my student's school are	42	56	3	2	16	
(a)	welcoming to families of all cultures.	35%	47%	3%	2%	13%	119
	School leaders and staff at my student's school are	37	59	5	0	18	
(b)	welcoming to families of all economic backgrounds.	31%	50%	4%	0%	15%	119
	School leaders and staff at my student's school are	40	58	4	0	16	
(c)	welcoming to families of all races/ethnicities.	34%	49%	3%	0%	14%	118
	School leaders and staff at my student's school are	38	56	4	1	19	
(d)	welcoming to families of all religions.	32%	47%	3%	1%	16%	118
	School leaders and staff at my student's school are	37	47	3	0	32	
(e)	velcoming to families who speak languages other than English.	31%	39%	3%	0%	27%	119



Responses				Count	%
Pre-Kindergarten				0	0%
Kindergarten				0	0%
Grade 1				0	0%
Grade 2				0	0%
Grade 3				0	0%
Grade 4				0	0%
Grade 5				0	0%
Grade 6				1	1%
Grade 7				57	49%
Grade 8				59	50%
Grade 9				0	0%
Grade 10				0	0%
Grade 11				0	0%
Grade 12				0	0%
Total Responses				117	
Pre-Kindergarten - 0% Kindergarten - 0% Grade 1 - 0% Grade 2 - 0% Grade 3 - 0% Grade 4 - 0% Grade 5 - 0% Grade 6 - 1% Grade 7 - Grade 8 - 0% Grade 10 - 0% Grade 11 - 0%		49% 50%			= 117)
Grade 12 - 0% 0%	20%	40%	60%	80%	100%







What are the best ways for the	school to co	ommunicat	e with you about	your student's	educa	ation?
Responses				Co	unt	%
Mail					20	17%
Email				,	107	91%
Telephone					56	47%
Website					12	10%
Notices brought home by student					32	27%
In-person meetings					32	27%
Other (Please specify)					5	4%
Total Unique Responses					118	
Total Responses				2	264	
Ma Ema		6				91%
Telephone			47%			
Websit	e- 10%					
Notices brought home by studer	nt-	27%				
In-person meeting	s -	27%				
Other (Please specify	4%					
	0%	20%	40%	60%	80%	100%

Note: Multiple answers per participant possible. Percentages added may exceed 100 since a participant may select more than one answer for this question.

How did you learn about this survey?		
Responses	Count	%
Email	106	90%
District All-Call system (Skylert)	1	1%
District website	2	2%
Facebook	2	2%
Twitter	0	0%
Notice brought home by student	1	1%
From another parent	1	1%
From a District employee	3	3%
Local news media (TV, radio, newspaper, website)	0	0%
Other (Please specify)	2	2%
Total Responses	118	
3	(N = 118)
Email -		90%
District All-Call system (Skylert) - 1%		
District website - 2%		
Facebook- 2%		
Twitter - 0%		
Notice brought home by student- 1%		
From another parent - 1%		
From a District employee- 3%		
Local news media (TV, radio, newspaper, website) - 0%		
Other (Please specify) - 2%		
Culti (Floade openity)		